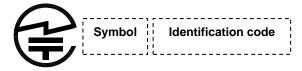


### The marking for Specified Radio Equipment in Japan

### Introduction

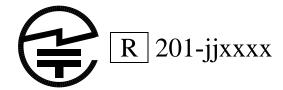
The affixing of a mark, symbol and identification code for equipment certified by EC-CABs shall be in accordance with the MPHPT (currently MIC) Radio Law 38-2-2 paragraph I item I (unlicensed station) and 38-2-2 paragraph I item 2 (blanket license)The General form of the mark is as follows:



## The affixing of marking

The manufacturer must affix the following mark for which approval has been granted by Kiwa

#### Examples:



Or, if space doesn't permit, identification field may be placed under the symbol field



#### Symbol field

R: symbol for Radio

201: identification number Kiwa

#### Identification code field (certificate number Kiwa)

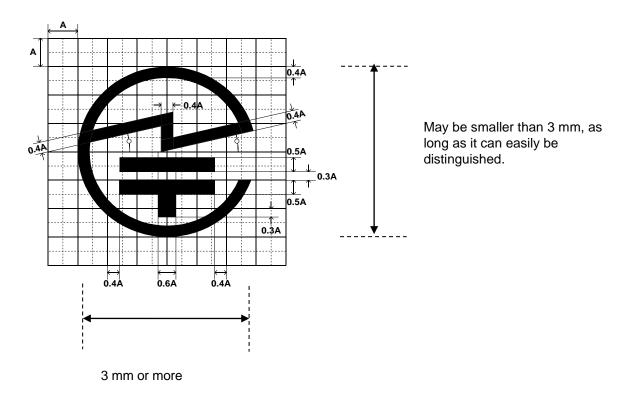
jj the last two numbers of the year as also in the certificate number

xxxx last 4 digits of the Kiwa certificate number



### Size of the Mark

The diameter of the Giteki mark, previously "3mm or greater" has now been changed to "any size possible, as long as its easily identifiable".



# Additional marking for 5 GHz indoor products

For products using frequencies within 5.15-5.35 GHz, please additionally print the following **warning text** "**5GHz product for indoor use only**" on your product::

電波法により5GHz帯は屋内使用に限ります。

W52/W53 is indoor use only, except for communication with "W52 AP registered in MIC".

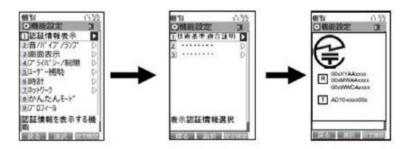
Products using frequencies within 5.47-5.72 GHz may be used indoor and/or outdoor.



## **Electronic labelling**

Radio equipment containing a digital screen are allowed to show the conformity marking in an electrical image on the digital screen instead of a physical label on the exterior of the radio equipment.

- << Example of Electronic Display which conforms with the technical regulations >>
- (1) Operation Example



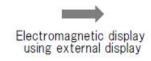
#### (2) Display Example

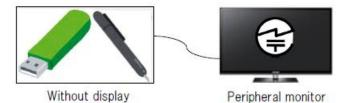




#### New Electromagnetic display method:







Products which have no display may use a peripheral monitor to display the Giteki mark.



## **Revision record sheet**

NOTE: The person who initiated the document or modified the document is responsible for maintaining this record sheet

Revision	Section number	Page number	Date	Remark(s)	issued by
7			09-02-11	Modification layout Certification number	MWO
7			29-02-11	Revision sheet moved to last page Japan ID without spaces on page 2	MJJ
8		1	15-2- 2013	Deleted text about different categories as this is not applicable anymore	RN
9	Update size of mark		17-11- 2014	Update from 5mm to 3mm	MWO
10	Mark size		06Jan15	Update all info about 3mm size (5 mm size and info on volumes deleted)	BV
11		3	09-07- 2015	Added electronic labelling	MJJ
12	Update size of mark		12-07- 2019	The allowed diameter of the Giteki mark has changed and added new method to display the mark for products without display.	RN
13	Kiwa logo		27-12- 2022	Replacement of Kiwa name or logo by Kiwa.	AG

Issued/modified by : A. Gase

Function : Quality manager

Revision : 13

Date : 27-12-22

Verified by : Willem Jan Jong

Function : Manager Product Certification

Date : 27-12-2022

Released by : A.J. Gase

Function : Quality Manager Date of release : 27-12-2022